James Yost Chair Idaho

W. Bill Booth Idaho

Guy Norman Washington

Tom Karier Washington



Jennifer Anders Vice Chair Montana

> Tim Baker Montana

Ted Ferrioli Oregon

Richard Devlin Oregon

September 5, 2018

MEMORANDUM

TO: Council Members

FROM: Charlie Grist

SUBJECT: Eugene Water and Electric Board Briefing

BACKGROUND:

Presenter: Frank Lawson, General Manager, EWEB

Summary: Frank Lawson will address the Council on EWEB's strategic plan, west

coast carbon policies, wholesale market valuation of flexible capacity and

thoughts about conservation delivery.

Background: Mr. Lawson has been general manager at EWEB for about two years.

Eugene Water and Electric Board is the largest customer-owned utility in Oregon serving about 90,000 customers and supplying about five percent of Oregon electric sales. EWEB is a municipal utility and supplies drinking

water as well as electricity.

More Info: Frank Lawson bio:

http://www.eweb.org/about-us/general-manager

EUGENE WATER & ELECTRIC BOARD (EWEB) Eugene, Oregon







Distributed Energy Resources Utility Cross-Share

System Summary

Type
Customers
Services (Electric)
Services (Water)
Employees

Consumption
Consumption (Peak)

Service Territory

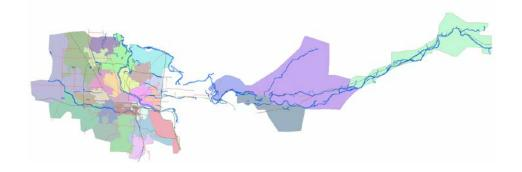
Power Lines
Distribution Lines
Substations

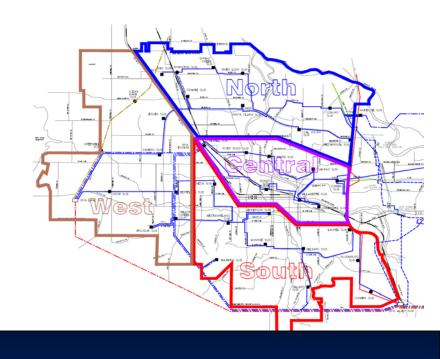
Public 200,000 90,000 65,000 487

2.4B kWh/Year 275 MWa 600 MWa

236 Sq. Miles

1,300 Miles 1,132 Miles 38







Strategic Issues: Two "big ones"





- 1. Emergency Preparedness & Disaster Recovery
- 2. Electric Supply Resources









DER & Utility System Planning

EWEB service territory as a stand alone grid ("Resilient Spine")

- Transmission/distribution and local generation
- Larger existing (local) generation + Microgrids (PV, energy storage, other self generation)
- Switching orders, contracts, critical loads, etc.

Microgrid Usage

How does EWEB intend to use microgrids in our community?

- 1. Resiliency
- Wind and Ice Storms (short term outage)





Microgrid Usage

How else does EWEB intend to use microgrids?

2. Research

- Develop PNW economic analysis (use cases)
- Develop interconnection standards for energy storage

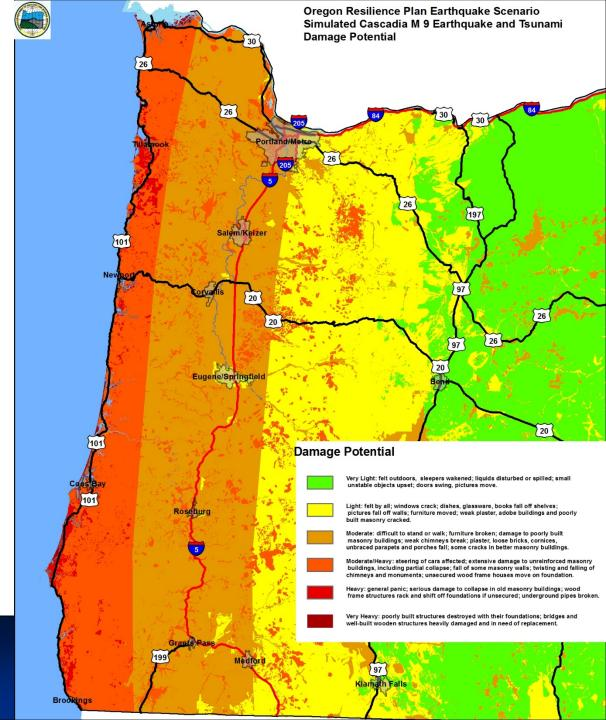
3. Economics

- Customer Demand bill reduction
- Utility BPA bill reduction (Balancing, Peak Shaving)
- BPA Various Demand Response Cases
- Frequency Regulation



1. Resiliency

 Cascadia subduction zone earthquake (long term outage)





Distributed Generation and Water Distribution Stations

- FEMA Designated Community Points of Distribution (CPOD's)
- Focusing on Local Schools
 - Water source availability
 - Large open area
 - Existing solar installations
 - New or recent construction
- Schools spread around town
- Will be for water distribution for community members in large scale disaster and limited shelters

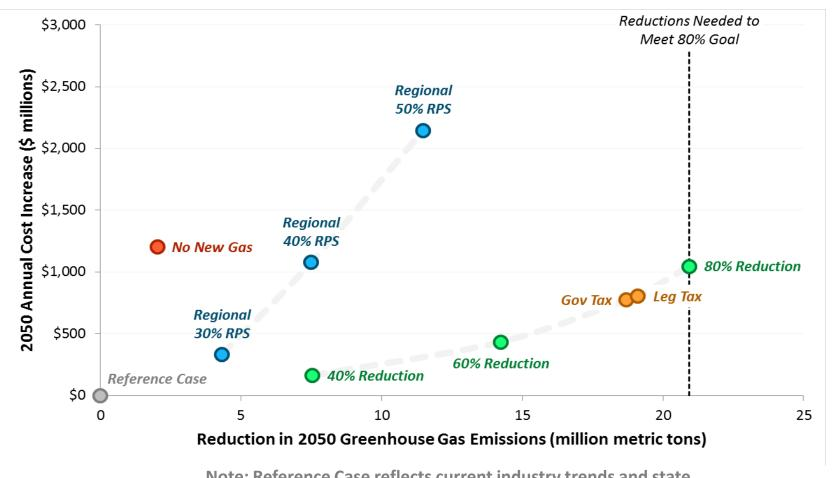


Variety of Futures

- Policy Carbon/RPS
 - Carbon pricing has positive impact on electric wholesale markets
 - RPS has negative impact on electric wholesale markets
- Markets EIM/RTO (Regionalization)
 - EIM moving forward quickly
 - RTO (CAISO expansion) evolving at slower pace

PGP/E3 NW Low Carbon Study (2018)

Cost & Emissions Impacts in 2050



Note: Reference Case reflects current industry trends and state policies, including Oregon's 50% RPS goal for IOUs and Washington's 15% RPS for large utilities

• Electrification Scenarios (Source NREL)

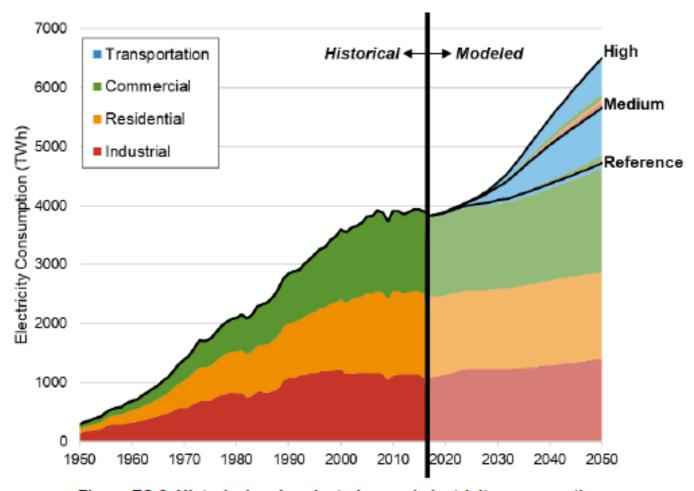
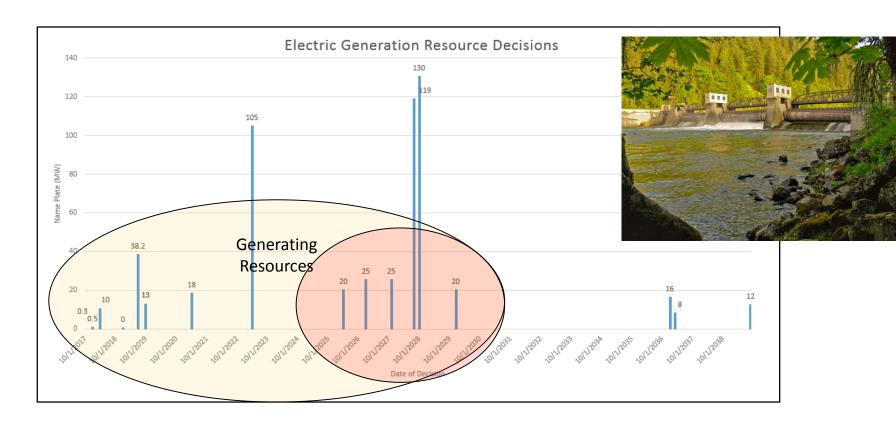


Figure ES-3. Historical and projected annual electricity consumption

Moderate technology advancements are shown. Slight adjustments were made to the modeled industry consumption estimates (for 2017—2020) to align them with available historical data.

Electric Resources

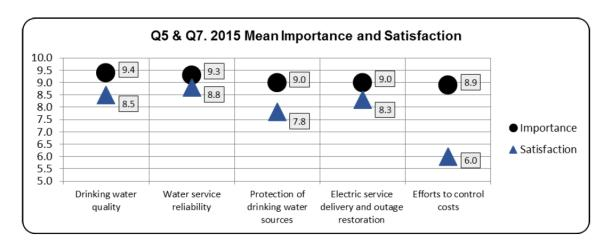




4

Foster Customer Confidence

- 1. Consistent Performance (Safe & Reliable)
- 2. Cost Improvement
- 3. Service/Responsiveness
- 4. Open and Transparent Communications



Questions?

